Special Education Transportation Expenditures (Form 308)

Instruction Manual

LEA Forms Web Application Submit by: May 10, 2023





Kansas leads the world in the success of each student.

MISSION

To prepare Kansas students for lifelong success through rigorous, quality academic instruction, career training and character development according to each student's gifts and talents.

VISION

Kansas leads the world In the success of each student.

MOTTO

Kansans Can

SUCCESS DEFINED

A successful Kansas high school graduate has the

- Academic preparation,
- · Cognitive preparation,
- · Technical skills,
- · Employability skills and
- Civic engagement

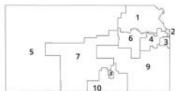
to be successful in postsecondary education, in the attainment of an industry recognized certification or in the workforce, without the need for remediation.

OUTCOMES

- · Social-emotional growth
- Kindergarten readiness
- · Individual Plan of Study
- . Civic engagement
- · Academically prepared for postsecondary
- · High school graduation
- · Postsecondary success







DISTRICT 1





DISTRICT 9







Danny Zeck dzeck@ksde.org

mhaas@ksde.org

Michelle Dombrosky mdombrosky@ksde.org

Legislative Liaison nah@ksde.org

Cathy Hopkins chopkins@ksde.org



DISTRICT 6





Dennis Hershberger dhershberger@ksde.org



Betty Arnold barnold@ksde.org



Jim Porter



Jim McNiece /mcniece@ksde.org



900 S.W. Jackson Street, Suite 102 Topeka, Kansas 66612-1212 (785) 296-3201

www.ksde.org





Dr. Randy Watson

DEPUTY COMMISSIONER



Dr. 5. Craig Neuenswander

DEPUTY COMMISSIONER



Dr. Ben Proctor

The Kansas State Board of Education does not discriminate on the basis of race, color, national origin, see, disability or age in its programs and activities and provides equal access to any group officially affiliated with the Boy Scouts of America and other designated youth groups. The following person has been designated to handle inquiries regarding the nondiscrimination policies. KSDE General Counsel, Office of General Counsel, KSDE, Landon State Office Building. 900 S.W. Jackson, Suite 102, Topeka, KS 66612, (785) 296-3201

Kansas leads the world in the success of each student.

Table of Contents

Table of Contents	3	
Introduction	4	
Instructions	5	
Special Education Transportation State Aid Report	7	
Vehicle Depreciation Schedule	10	
Submit Report	19	
Printing	20	
Contacts	21	

Special Education Transportation

Introduction

Craig Neuenswander

Deputy Commissioner
Division of Fiscal & Administrative
Services
Kansas State Department of
Education
craign@ksde.org

Dale Brungardt

Director, School Finance
Division of Fiscal & Administrative
Services
Kansas State Department of
Education
dbrungardt@ksde.org

Special education transportation, whether involving a special teacher or pupil travel, is only reimbursable if it is specified as a related service in the student's IEP. All transportation costs are reimbursed at 80% of the actual travel expenses incurred. All transportation reimbursement is claimed on the Form 308, which is an online form accessed through Authenticated Applications (LEA Forms) and must be submitted on or about May 10 each year. This early filing deadline requires LEAs to make estimates of May and June expenses.

We highly suggest you carefully review the special education transportation expenditures to ensure all expenditures are accurate. Your final June 1 special education payment will include 80% of your claim, in addition to teacher entitlement, catastrophic entitlement, Medicaid state aid replacement and flow-through payments you receive on behalf of the special education coop/Interlocal, less your October 17, December 15, March 15 and April 17 payments and any overpayments.

All organizations (public school districts, sponsor district of coop, Interlocal and Service Centers) must submit the Form 308, even if there are no special education transportation expenditures to claim.

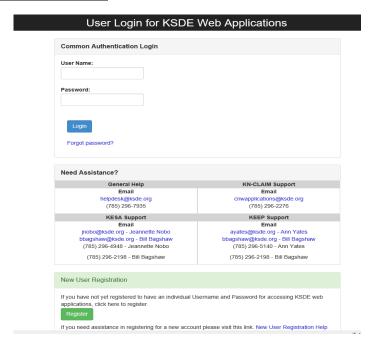
NOTE: KSA 72-3423 requires all special education state aid payments to be deposited in the school district's general fund budget then transferred to the special education fund.

Instructions

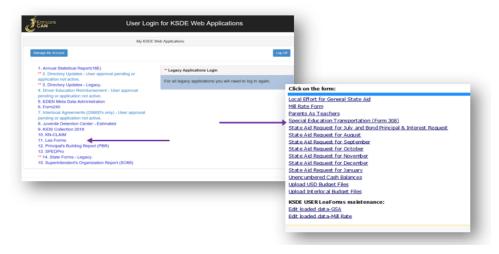
All LEAs shall submit the Special Education Transportation (Form 308) even if transportation costs are zero. This is our notification your district does not have any eligible expenditures for reimbursement.

Login the KSDE Authentication Portal: https://appss.ksde.org/authentication/login.aspx

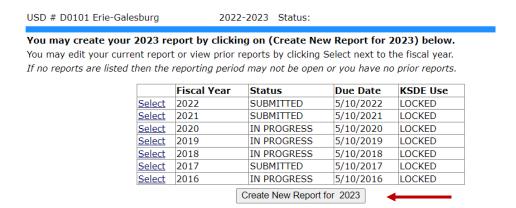
Enter *your* User Name and Password. If you are unable to login, please click the "Forgot Your Password?" link or contact the Help Desk at 785-296-7935.



Click Lea Forms then choose Special Education Transportation (Form 308) to begin.



Click Create New Report for 2023 to begin.



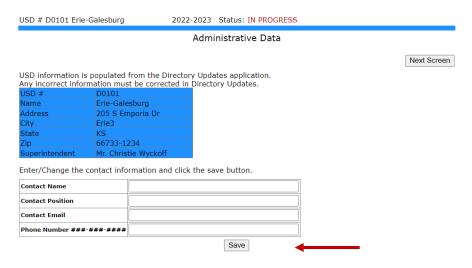
NOTE: Data should be saved frequently to reduce risk of losing data. Session timeouts may vary due to inactivity.

Administrative Data

The KSDE Directory Updates authenticated web application is the source for populating the USD information. If this information is not correct, please login the Directory Updates to make applicable updates.

Interlocals and Service Centers (D0600's) typically do not have Superintendent listed as a personnel category in the Directory Updates. Instead, one of the following personnel will be listed as Superintendent based on these categories in the order listed: Executive Director (ED), Executive Director Special Education (EDSS), Director (D), Director Special Education (DSED), and Superintendent (S). In the event there are multiple personnel with the same category, the application will select the first person listed.

For questions regarding the Directory Updates, please contact Christie Wyckoff at 785/296-6321 cwyckoff@ksde.org or Rose Ireland at 785/296-4973 riveland@ksde.org. Click <Save> then <Next Screen>.



Special Education Transportation State Aid Report

Enter all special education transportation expenditures for the current school year (KSA 72-3422(b)(2)). Special education transportation is reimbursable only if it is specified as a related service in the student's IEP; transportation not required on the IEP may not be claimed. All costs are reimbursed at 80% of the actual costs incurred (K.S.A. 72-3422(b)(1)-(3)). Expenses not incurred by the LEA are not reimbursable. Due to the early filing deadline of May 10, districts are required to estimate expenses for May through June 30.

WE HIGHLY SUGGEST THAT YOU CAREFULLY REVIEW THE 2022-2023 SPECIAL EDUCATION TRANSPORTATION EXPENDITURES TO ENSURE THAT ALL EXPENDITURES ARE CORRECT AND NOT DUPLICATED.

Pro-Rating Expenditures: If a vehicle is used to transport both identified and regular education students, the special education ratio is determined by the number of identified students (with travel on the IEP) divided by the total number of students riding the bus.

If a vehicle is used only part-time for travel required in the IEP, the special education ratio is determined by the number of miles for special education divided by the total miles driven for the vehicle.

Click here to download: Special Education Reimbursement Guide (Transportation Page 8).

USD # D0101 Erie-Galesburg 2022-2023 Status: IN PROGRESS

Special Education Transportation State Aid Report(Form 308)

Previous Screen

Next Screen

DO NOT INCLUDE REGULAR TRANSPORTATION COSTS

	Code	(1) 2022-2023 Actual Expenditures**
Salaries of Bus Drivers and Transportation Aides (includes social security and fringe benefits)	038	0
2. Contractual Services (include mileage paid to parents)	039	0
3. Insurance	040	0
*4. Maintenance in Lieu of Transportation	041	0
5. Other Expense (include gasoline, oil, vehicle maintenance, etc)	042	0
6. Capital Outlay Fund - Equipment (exclude bus purchases)	043	0
**7. Depreciation (include only those vehicles which are not depreciated in the regular transportation formula.)	044	0
8. Teacher Travel (in district)	045	0
9. Total Lines (1 through 8)	047	0
10. Less: Transportation Expenditure Reimbursements (include cash sales of buses) (EXCLUDE STATE AID)	048	0
11. Net Pupil Transportation Costs (line 9 less line 10)	049	0
12. Total Transportation Aid 2022-2023 (line 11 x 80%)	XXX	0

Click on Accumulated Depreciation button to display/insert current depreciation values. Accumulate Depreciation

Save

If you are a sponsoring district of a coop, all expenditures of the participating districts must be combined and submitted on your behalf.

NOTE: Accumulate Depreciation must be selected on this screen after all vehicles have been entered on the Depreciation Schedule screen.

- Salary of Bus Drivers and Transportation Aides (Line1): Salary, benefits, and payroll taxes (social security, unemployment, worker's comp, insurance, etc.) for special education bus drivers for the purpose of transporting identified students are reimbursable. If the district incurs a KPERS employment penalty (statutory contribution rate) for hiring retirees, this should also be claimed here. The cost incurred for paraeducators accompanying an exceptional student on the special education bus outside the school day should be claimed here. This time must NOT be included as time worked by the paraeducator on the LEA's personnel report.
- Contracted Services (Line 2): Transportation costs incurred directly by districts that have contracted with
 a parent or other private party for the transportation of an identified student. Contracted services
 include payments made for contracted bus service and for mileage paid to parents who transport
 identified students. This would include taxi services, services supplied by another LEA and services
 provided by private bus companies, however, these costs can only be claimed if the LEA bears the
 financial responsibility for the transportation. The provision of these services must be the responsibility
 of the district.
- Insurance (Line 3): Report insurance payments covering vehicles used to transport identified students. The LEA MUST verify that insurance costs are not duplicated on the Annual Statistic Report Form 18E on the regular route pupil transportation expense form. Do not include insurance for regular route vehicles.
- Maintenance In Lieu of Transportation (Line 4): Costs incurred in providing room and board or non-medical care (or both) while maintaining an identified student at some place other than the child's residence for the purpose of providing special education. <u>KSA 72-3422(b)(3)</u>

Special aspects of the requirement:

- o Reimbursement shall not exceed \$600 per exceptional child per year (allowable expenditures may not exceed \$750, because 80% of \$750 is \$600)
- o These expenses are at no cost to the parents of the child if the district in which the child resides provides special education services to the child at a place outside the district. <u>KAR 91-40-21(j)</u>
- Other Expenses (Line 5): Maintenance costs such as gasoline, oil, routine maintenance, tires, and repairs of special education vehicles. Maintenance costs claimed for special education reimbursement should not be entered on the Annual Statistic Report Form (18E) on the regular route pupil transportation expense form. Administrative salaries are entered here but are not to exceed 10% of the line 5 expenditures. Vehicle maintenance salaries are also allowed on this line.

Capital Outlay Fund (Line 6): Report expenditures for equipment used in transporting students such as
major modifications made to school district vehicles, which includes ramps, lifts, bus safety lights, and
other items needed to equip vehicles for special education. The LEA may opt to claim the total cost of
the modification of special education vehicles in the year of the expense or may depreciate the cost over
an eight-year period.

Do not include vehicle purchase; all vehicles should be entered on the Depreciation Schedule screen and will be depreciated over an eight-year period. (The Bus Barn) expenditures for the operation and maintenance of buildings and grounds only. If the district has a bus barn, storage areas, and/or offices for transportation employees, expenditures may be reported if its only used for Special Education. If not only for Special Education, pro-rate for Special Education. (example for pro-rating: take the number of SPED buses divide by total number of buses).

- Depreciation (Line 7): The only method of depreciation allowed is straight-line depreciation over an eight-year period on vehicles used exclusively for the transportation of exceptional children or the prorated share for vehicles used for dual purposes. The vehicle must have been delivered on or before June 1 to be claimed for the current year. Depreciation claimed on Form 308 must not also be claimed on the Annual Statistic Report Form (18E) on the regular route pupil transportation expense form.
- Teacher Travel (Line 8): Actual travel allowances of special teachers in connection with duties in providing special education or related services for exceptional children (limited to rate specified in K.S.A. 75-3203). If a special teacher resides outside the city designated as their official station, travel from the residence to an activity may be reimbursed for the lesser of: the distance between the official station and the activity OR, the distance between the residence and the activity KAR 1-16-3c). KSA 72-3422(b)(1)

Allowable Costs for Teacher Travel Include:

- o Mileage expenditures directly related to providing special education and related services to identified children as outlined in the student's IEP or IFSP
- o Out-of-district mileage if specified in the student's IEP or IFSP
- Cost of travel by Special Education Administrators if associated with the administration of special education such as attending IEP or IFSP meetings, meeting with special education staff, ensuring quality of special education services, etc.
- o Expenditures incurred for a paraeducator to accompany an exceptional student on the special education bus outside the school day. These expenditures should only be claimed on Form 308 and not on the special teacher Personnel Report
- o Infant Toddler special teacher mileage must be paid by the LEA to be claimed on Form 308
- Total Transportation Costs: Sum of above lines one through eight. (Line 9): Sum of above lines one through eight.
- Transportation Expenditure Reimbursement (Line 10): Report any reimbursement received such as insurance recovery or payments from other LEAs or organizations for the use of the special education

vehicle. Also include outright cash sale prices of fully appreciated vehicles.

- Net Pupil Transportation Costs: (Line 11): Computed by taking line nine less line ten.
- Total Transportation Aid (Line 12): Computed by taking Net Pupil Transportation Costs (line 11) times 80 percent. KSA 72-3422(b)(2)

Vehicle Depreciation Schedule:

Please enter any newly purchased or lease option to buy vehicles *delivered on or before June 1*, and used for special education transportation as addressed in the student's IEP. While this collection is used for calculating depreciation costs for special education transportation state aid, the district can choose (not required for Form 308) to also add all other vehicles (eg. regular route, activity, etc.), which will populate the 18E Annual Statistical Report opened later this summer and due August 31.

Click <New> to enter new vehicles and <Save> to add to the vehicle table. After all vehicles have been entered or updated, return to the transportation expenditure Form 308 and click the <Accumulate Depreciation> button to update Depreciation Costs on Line 7.

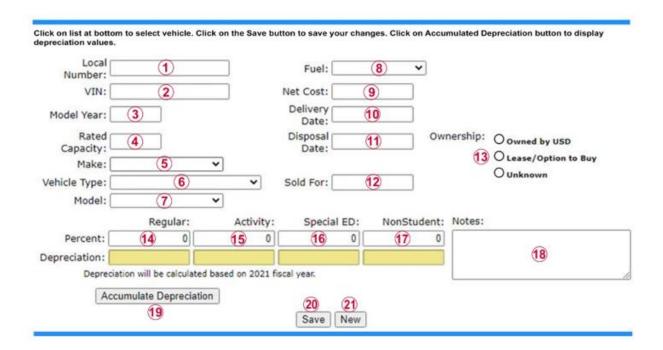
2022-2023 Status: IN PROGRESS USD # D0101 Erie-Galesburg Form 308 - Vehicle Depreciation Schedule Previous Screen Click on list at bottom to select vehicle. Click on the Save button to save your changes. Click on Accumulated Depreciation button to display depreciation values. The buses shown come from the bus list reported on the Annual Statistical 18E Report and are ordered by special ed percentage use. Local Number: 33A Fuel: Gasoline VIN: 1GNDX03E74D232248 Net Cost: 15000 Delivery Model Year: 2004 09/16/2005 Date: Ownership:

Owned by USD Disposal Rated Capacity: Date: Lease/Option to Buy If sold, please enter an amount in Sold For. Make: Other Passenger > If traded in, verify the remaining book value of this Unknown vehicle is included in new vehicle purchase price. Vehicle Type: Passenger Vehicle Sold For: 0 Model: Chevrolet Special ED: NonStudent: Notes: Regular: Activity: 0 0 100 0 Percent: 0 Depreciation: 0 0 Depreciation will be calculated based on 2023 fiscal year. Accumulate Depreciation Save New

HINT: If the district purchased a bus in the prior year, and the bus was not included on the 2021-2022 Vehicle Depreciation list, save the bus with a delivery date between July 1, 2022 and before June 1, 2023 then Save. Next, click <Edit> and correct the delivery date then Save.

Depreciation of Vehicles * Example #1: Purchase of a bus with trade-in 1. 2015 model bus purchase price (owned 7 years)	
(delivered April 2017 and disposed April 2023)	\$26,000
Depreciation claimed for 6 years (\$26,000 ÷ 8 years) x 6 (years)	\$19,500
Remaining Depreciation (compounded to include current year and remaining years)	\$6,500
2. Net amount paid for 2022 model bus (delivered August 2021)	\$48,000
Book Value of 2015 model bus (remaining depreciation is compounded)	\$0
Book Value of new bus	\$48,000
Depreciation per year of new bus \$52,000 ÷ 8 (years)	\$6,000
Example #2: Purchase of a bus with no trade-in Purchase 2022 model bus (delivered August 2022)	\$51,000
Depreciation per year \$51,000 ÷ 8 (years)	\$6,375
Outright Sale of Buses	
Example #3: Sale of bus (not as trade-in) with no book value Sale of 2014 model bus	\$3,000
8 years of depreciation has been claimed; remaining book value is	\$0
Amount treated as reimbursement (line 5 of transportation report)	\$3,000
Example #4: Sale of bus (not as trade-in) with remaining book value Sale of 2017 model bus	\$10,000
Book value (purchase price of \$32,000, two years of depreciation remaining @ \$4,0	00/year) \$8,000
Amount treated as reimbursement (line 5 of transportation report)	\$2,000
Net depreciation (\$10,000 - \$8,000 - \$2,000)	\$0

^{*} Depreciation is over an 8-year period. 8-years depreciation equates to 12.5% depreciation per year.



- 1. Local Number Enter the number the district has assigned to the vehicle to provide a unique identifier.
- 2. VIN Enter the VIN (Vehicle Identification Number) which is a unique code assigned to every motor vehicle when it's manufactured.
- 3. Model Year Enter the model year, this is determined by the manufacturer which normally indicates the year the vehicle was manufactured.
- **4.** Rated Capacity This was previously listed as Passengers. For passenger vehicle types, this can be found on the Tire and Loading Information sticker, which is normally located on the inside driver's door. For buses, this will normally be found inside the bus on the bulkhead.

Vehicle Type	Maximum Rated Capacity
A-Mini Bus	35
C-Conventional Bus	81
D-Flat Nose Bus	90
Other Activity Bus	90
Passenger Vehicle	15







5. Make – This was originally listed as Body Make. The Make for buses is the body manufacturer and not the chassis (eg. you would select Collins as the "Make" for a bus even though it may be on a Chevrolet, Ford or Dodge chassis). Please contact School Bus Safety staff, Keith Dreiling at (785) 296-4567 (kdreiling@ksde.org) or Dennis Tate at (785) 296-4545 (dtate@ksde.org, for any questions regarding the selection of a specific vehicle make.

We have added new validations on MAKE:

Blue Bird, Collins IC/International, Thomas, Titan and Trans Tech can only select the following MODELS: Yellow School Bus, Yellow Activity Bus, Activity Bus (School Bus Standards) and Other Activity Bus.

Chevrolet, Chrysler, Dodge Ram and Ford can only select the following MODELS: SUV, Van, 2 door Sedan, 4 door Sedan, Pickup and Other.

Please note the dropdown list has been updated, with the new or updated Make below. For previously reported vehicles with retired Make, KSDE has cross-walked those to the current Make listed below:

Not selected
Blue Bird
Chevrolet
Chrysler
Collins
Dodge/Ram
Ford
IC/International
Thomas
Titan
Trans Tech
Other Activity Bus
Other Passenger Vehicle
Other Yellow School Bus

- **a) IC/International**: All vehicles previously reported as International are updated as IC/International.
- b) Other Passenger Vehicle: All vehicles previously reported as Other are updated as Other Passenger Vehicle.
- c) Other Yellow School Bus: All vehicles previously reported as Amtran, Carpenter, Ward and Wayne are updated as Other Yellow School Bus.

6. Vehicle Type – It should be noted the dropdown list has been updated. Please contact School Bus Safety staff, Keith Dreiling at (785) 296-4567 (kdreiling@ksde.org) or Dennis Tate at (785) 296-4545 (dtate@ksde.org), for any questions regarding the selection of a specific vehicle type.

We have added new validations on VEHICLE TYPE. These following MAKES can only select the following VEHICLE TYPE:

Blue Bird: A- Mini Bus, C- Conventional and D-Flat Nose Bus. IC/International: C- Conventional and D-Flat Nose Bus.

Collins: A- Mini Bus.

Titan and Trans Tech: A- Mini Bus

Thomas: A- Mini Bus, C- Conventional and D-Flat Nose Bus.

Dodge/Ram: Passenger Vehicle. Chevrolet: Passenger Vehicle. Chrysler: Passenger Vehicle. Ford: Passenger Vehicle.

A - Mini Bus: Previously reported vehicles with 1A and 2A vehicle types are updated as A – Mini Bus. Select this type regardless of color or use. This bus is defined as a conversion constructed utilizing a cutaway front section vehicle with a left side driver door and cannot exceed the 25-year age restriction unless modified to meet current standards if used as a route bus to transport students from home to school and school to home per KSA 8-2009a. Select this Type also for a MFSAB (Multi-Function School Activity Bus).



B: Vehicle type B has been retired and not selectable. Previously reported vehicles will remain as vehicle type B. This was constructed utilizing a stripped van or truck chassis with the entrance door behind the front wheels.

C – Conventional Bus: Previously reported vehicles with vehicle type C are updated as C – Conventional Bus. Select this type regardless of color or use. This bus is defined as a conversion bus constructed utilizing a bus chassis with a hood and front fender assembly with the entrance door behind the front wheels and cannot exceed the 25-year age restriction unless modified to meet current standards if used as a route bus to transport students from home to school and school to home per KSA 8-2009a. Select this type also for a MFSAB (Multi-Function School Activity Bus).



D – Flat Nose Bus: Previously reported vehicles with vehicle type D are updated as D – Flat Nose Bus. Select this type regardless of color or use. This bus is defined as a conversion constructed utilizing a stripped chassis with the entrance door ahead of the front wheels and the engine may be in the front or rear and cannot exceed the 25-year age restriction unless modified to meet current standards if used as a route bus to transport students from home to school and school to home per KSA 8-2009a. Select this type also for a MFSAB (Multi-Function School Activity Bus).



Other Activity Bus: New beginning 2019-2020 school year. This type includes coach, limo and luxury buses, or any bus which is <u>not</u> an A, C or D vehicle type bus. These buses must meet all applicable Federal Motor Vehicle Safety Standards (FMVSS). Select this type regardless of color. <u>Do not</u> use this type for a MFSAB (Multi-Function School Activity Bus).



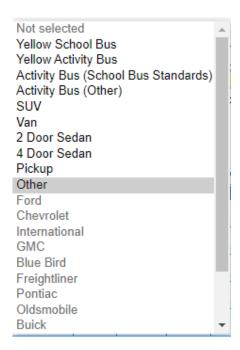
Passenger Vehicle: All vehicles previously reported as Car, Van/Mini-Van, Suburban and Other are updated as Passenger Vehicle. This vehicle type will also include Pickup. Select this type regardless of color for any vehicle that is not a bus. 12 and 15 Passenger Vehicles cannot be used for student transportation.



Per <u>KSA 72-64,100</u>: 12 & 15 Passenger Rated Vans are illegal for student transportation. If you have questions regarding a specific vehicle please contact Keith Dreiling at (785) 296-4567 (<u>kdreiling@ksde.org</u>) or Dennis Tate at (785) 296-4545 (dtate@ksde.org).

7. Model – This was previously listed as Chassis. Please contact School Bus Safety staff, Keith Dreiling at (785) 296-4567 (kdreiling@ksde.org) or Dennis Tate at (785) 296-4545 (dtate@ksde.org, for any questions regarding the selection of a specific vehicle model.

It should be noted the dropdown list has been updated. In order to retain historical vehicle data, the old list is displayed last but not selectable. The new list is selectable with the most common listed first.



- a) Yellow School Bus = School bus used on a route.
- b) Yellow Activity Bus = Activity bus that may also be used on a route.
- c) Activity Bus (School Bus Standards) = School bus that could not be used on a route due to color, etc. This would include Multi-function School Activity buses.
- d) Activity Bus (Other) = This includes Coach Buses, Limousine Buses and E-Coaches.
- e) Van, 2 Door Sedan, 4 Door Sedan and Pickup
 Includes vehicles as the name implies.
- f) Other Includes all other Models not listed above.

- 8. Fuel Select the type of fuel the vehicle uses from the dropdown menu.
- 9. Net Cost Enter the net cost of the vehicle.
- 10. Delivery Date Enter the date the district took delivery on the vehicle. If the district purchased a bus in the prior year and the bus was not included on the 2021-2022 Vehicle Depreciation list, save the bus with a delivery date between July 1, 2022 and before June 1, 2023, then click <Edit> and change the delivery date with the correct purchase date.
- 11. Disposal Date Enter the date the district disposed of the vehicle.

- 12. Sold For Enter the amount the vehicle was sold for.
- **13.** Ownership Please select the appropriate ownership.
- **14-17. Percent** Enter the percentage that the bus is used for Regular, Activity, Special Ed or NonStudent.
- 18. Notes Include any notes on the vehicles. (Optional).
- **19. Accumulate Depreciation** Click on this box to accumulate the depreciation on vehicles. (Only the vehicles that have remaining depreciation will calculate depreciation).

NOTE: You must click on the "Accumulate Depreciation" button on this page for each vehicle you edit or add. Once done editing and adding vehicles, return to Pupil Transportation Report page and click "Accumulate Depreciation" on that page in order for the vehicle depreciation to pull through from the Vehicle Depreciation screen to calculate expenditures correctly.

Failure to do so will result in a "Stop" status error that prohibits the report from being submitted until corrected. Depreciation will be calculated on the prior fiscal year.

- 20. Save Click Save to Save any changes on vehicles.
- 21. New Add any vehicles bought by your district between June 2, 2022 June 1, 2023. If you need to add a vehicle that was bought prior to June 2, 2022, enter a date between June 2, 2022 June 1, 2023 and save. Click on the delivery date and change to the correct date and save.
 - 1. Click on "New".
 - 2. Enter in the vehicle information.
 - 3. Click on "Accumulate Depreciation".
 - 4. Click on "Save"

Editing a Vehicle already on the list:

- 1. Click "Select" next to the vehicle you want to edit.
- 2. Edit the vehicle information
- 3. Click on the "Accumulate Depreciation"
- 4. Click on "Save".

Regular School Route - mileage driven by regular route buses owned by the district or contracted or leased from other parties. Regular route mileage may be:

- driven routinely morning, noon and afternoon for the transportation of pupils between their residences and the school buildings
- for trips during the school day in which pupils are transported from one school to another or location for curricular pursuits (not activities), i.e. library, field trips, trips to an AVTS, etc.
- maintenance trips and trips to and from overnight parking facilities (bus driver's home or bus garage)

Submit Report

All errors must be resolved in order to submit to KSDE. On the Results of Completeness Check screen, If the STATUS is "Stop", you must take action to correct and if the STATUS is "Warning", it is recommended to verify the information is correct prior to submitting to KSDE.

USD # D0101 Erie-Galesburg 2022-2023 Status: IN PROGRESS

Results of Completeness Check

Back to Admin Page

Click on error description to go to the data entry screen.

ERROR LIST	Stop-must be corrected Warning-can submit without correction STATUS
Report contact person must be filled in.	Stop
Report contact email address must be filled in.	Stop
Report contact telephone number must be filled in.	Stop
Report contact position must be filled in.	Stop
Special Ed. Depreciation on Transportation Report (0)does not match total depreciation of buses on file (3422).	Stop
Form 308 is all zeroes.	Warning

This report is not complete as stated above. Please complete all the necessary data for this report. You can click on an error message to go to that screen.

USD # D0101 Erie-Galesburg 2022-2023 Status: IN PROGRESS

Results of Completeness Check

Back to Admin Page

Click on error description to go to the data entry screen.

	Stop-must be corrected Warning-can submit without correction STATUS
All forms complete.	

Report submitted.

Reset Report Status

Printing

To print a copy of the Special Education Transportation report, click on the **Print Report** menu to navigate to the Print Report screen. Check the box next to "Excel Report" to generate as an Excel file and click <Print Section>, otherwise it will generate as PDF by default. Depending on your browser, you may be prompted to <Open> or <Save> the file. From the **File** menu, click **Print**.

USD # D0101 Erie-Galesburg 2022-2023 Status: SUBMITTED

Print Report

Back to Admin Page

All reports will be generated in PDF format. To export to Excel, check the Excel Export box before clicking on a print button.

☐ Excel Export

Select ONE section you want to print and click on the Print Section button

© Special Education Transportation (Form 308)

Print Section

NOTE: Only vehicles that are used for Special Education transportation will print. All vehicles will be printed on the 18E Annual Statistical Report, due August 31.

Contacts

Special Education Transportation Form 308:

Rose Ireland (785) 296-4973 <u>rireland@ksde.org</u>

Sara Barnes (785) 296-4972 <u>sbarnes@ksde.org</u>

Dale Brungardt (785) 296-3872 <u>dbrungardt@ksde.org</u>

User Name and Password:

KSDE Help Desk (785) 296-7935 <u>HelpDesk@ksde.org</u>

###

For more information, contact:

Name: Dale Brungardt

Title: Director

Team: School Finance Phone: 785-296-3872 Email: dbrungardt@ksde.org



Kansas State Department of Education 900 S.W. Jackson Street, Suite 102 Topeka, Kansas 66612-1212 www.ksde.org